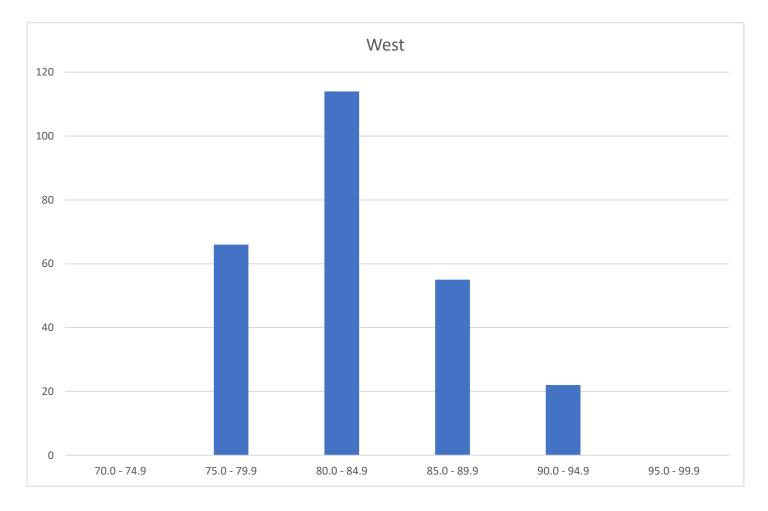
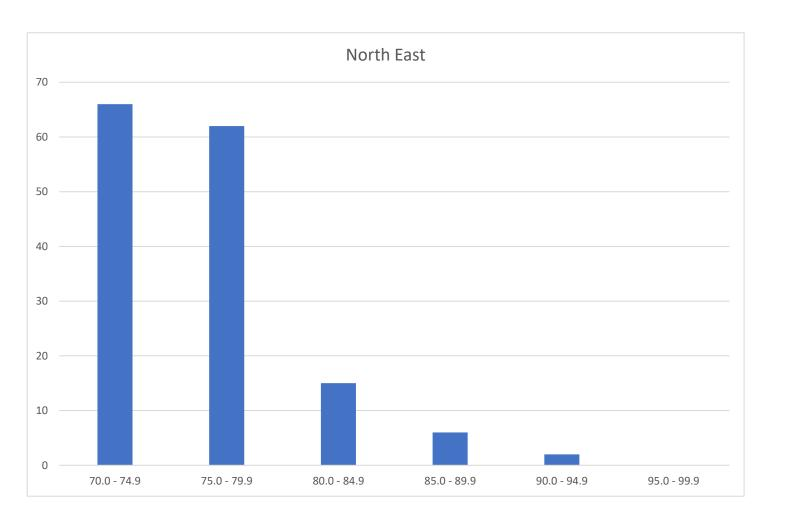
HEE Yorkshire and Humber Foundation School Foundation Programme Applicant Scores 2019

Please find below a breakdown of the applicant scores of those who have been allocated to each area Foundation School.

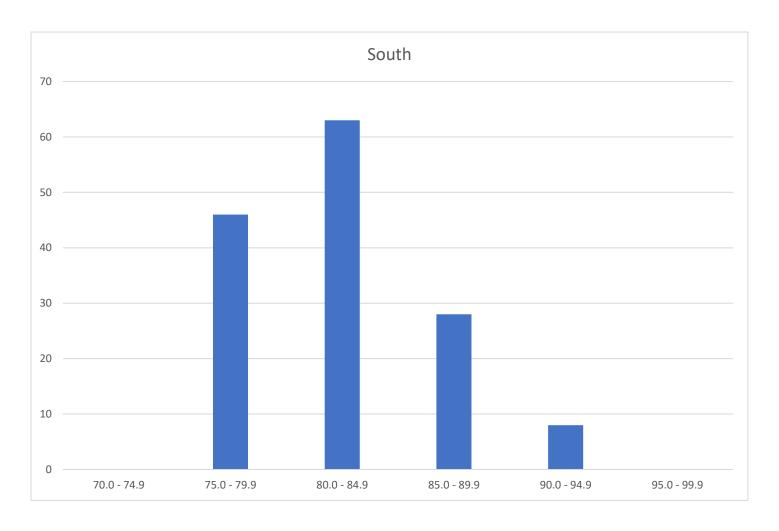
For display purposes .9 is any score below the next whole number.



| Score | Number of Applicants |
|-------------|----------------------|
| 70.0 - 74.9 | 0 |
| 75.0 - 79.9 | 66 |
| 80.0 - 84.9 | 114 |
| 85.0 - 89.9 | 55 |
| 90.0 - 94.9 | 22 |
| 95.0 - 99.9 | 0 |
| Total | 257 |



| Score | Number of Applicants |
|-------------|----------------------|
| 70.0 - 74.9 | 66 |
| 75.0 - 79.9 | 62 |
| 80.0 - 84.9 | 15 |
| 85.0 - 89.9 | 6 |
| 90.0 - 94.9 | 2 |
| 95.0 - 99.9 | 0 |
| Total | 151 |



| Score | Number of Applicants |
|-------------|----------------------|
| 70.0 - 74.9 | 0 |
| 75.0 - 79.9 | 46 |
| 80.0 - 84.9 | 63 |
| 85.0 - 89.9 | 28 |
| 90.0 - 94.9 | 8 |
| 95.0 - 99.9 | 0 |
| Total | 145 |